

Publisher

CITY OF ZAGREB
City Office for the Strategic
Planning and Development of the City
Sector for Strategic Information and Research
Department of Statistical and Analytical Affairs

For the publisher

Sanja Jerković, Head of Office

Editors

Darko Šiško Vesna Polančec

Prepared by

Matea Janeković, Marijana Kožul, Snježana Nevistić, Željka Bešlić, Nikolina Krndelj, Ružica Šaravanja, Ivica Pongrac, Martina Šola, Terezija Špančić, Maja Palčić, Kristina Mudronja

Layout, illustrations and prepress

Benussi & the Fish j. d. o. o., Zagreb

Cartographic maps

Kristina Mudronja

Language editing

Integra d. o. o., Zagreb Signum: jezici d. o. o., Zagreb

Print run

1 000 copies

Press

Tiskara Zelina d. d.

Address of the Editorial Board

City Office for the Strategic Planning and Development of the City Department of Statistical and Analytical Affairs Sv. Ćirila i Metoda 5, Zagreb T: 01/6101-950 E: statistika@zagreb.hr www.zagreb.hr/statistika/30

ISSN 2670-9295

Zagreb, December 2020

When downloading and publishing the data contained herein, please indicate the source as follows: Zagreb in Figures 2020, or abbreviated: the "ZIF 2020".

ZAGREB IN FIGURES 2020

Dear citizens of Zagreb! Dear guests of our city!

Are you interested in the length of the Sava River that passes through Zagreb? Which day in 2019 was the warmest and which day was the coldest?

Maybe you would like to know the percentage of women living in Zagreb? What is the average age for grooms? What are the most common names of newborn children in Zagreb? You are also interested in culture and leisure, so you are wondering about the number of animal species that live in the Zagreb Zoo?

Are you a parent? Are you concerned with the number of kindergartens in Zagreb? And which faculty has the most graduate students?

Considering that Zagreb is a tourist city, maybe you are interested in the increase of tourist overnight stays in our city? You use public transport, so you are interested in how many trams or buses run through the City of Zagreb? Do you live in Zagreb? Surely you are interested in how the budget funds of the City of Zagreb are distributed and how much is allocated for health care and how much for social protection?

You can find the answers to these and many other questions in an interesting and accessible way in this statistical publication, which is divided into seven sections: Geographical and Climate Data; Population; Culture and entertainment; Education; Economy; Transport and Politics and Public Administration.

This publication will help you get to know Zagreb as a city filled with greenery and a pleasant climate, a vital city in which the number of citizens has grown by more than 21 thousand in the last decade. You will get to know Zagreb as an attractive European metropolis, in which tourists in 2019 realized over 2.6 million overnight stays in hundreds of hotels and hostels and in rich individual accommodation.

With the publication Zagreb in Figures 2020, we want to show you known and less-known information and interesting facts about Zagreb, its history and the present, a city ready for the challenges of the third millennium.

Sanja Jerković, M. Arch

Head of the City Office for the Strategic Planning and Development of the City

mm

millimeter

ABBREVATIONS

ABB	REVAIION	5	
°C	degree Celsius	MZLZ	Zagreb International
CBS	Croatian Bureau of Statistics		Airport
CEFTA	Central European Free Trade Agreement	NSK	National and University Library in Zagreb
CO	City Office		
COSPDC	City Office for the Strategic Planning and Development of the City	OPEC	Organization of the Petroleum Exporting Countries
d. o. o.	limited liability company	PMF	Faculty of Science
	(LLC)	ppl/ha	people per hectare
DHMZ	Croatian Meteorological and Hydrological Service		
	, ,	r	radius
EFTA FU	European Free Trade Association	SRC	Sports and recreation center
EU	European Union		
FBiH	Federation of Bosnia	TV	television
	and Herzegovina	TVZ	Zagreb University of Applied Sciences
FER	Faculty of Electrical Engineering and Computing	USA	United States of America
FIS	The International Ski		
	Federation	ZET	Zagreb Electric Tram
CDD		ZH	Zagreb Holding
GDP GUF	gross domestic product	Z00	Zagreb Zoo
GZ	City Office for Financing City of Zagreb	ZTB	Zagreb Tourist Board
		SYMBOL	s
ha	hectare	%	percentage
HV	Croatian water management company	1)	footnote mark
HZZ	Croatian Employment	<	less than
	Service	≤	less than or equal to
HŽPP	Croatian Railways Passenger Transport	≥	more than or equal to
km	kilometer		
km²	square kilometer		
m	meter		
m²	square meter		
mln	million		

CONTENTS

GEOGRAPHICAL AND CLIMATE DATA	6
POPULATION	10
CULTURE AND ENTERTAINMENT	16
EDUCATION	18
ECONOMY	20
TRANSPORT	24
POLITICS AND PUBLIC ADMINISTRATION	26

GEOGRAPHICAL AND CLIMATE DATA

HEIGHT ABOVE SEA LEVEL



1035 m Slieme

158 m

122 m Zrinjevac

SOURCE: PMF, Department of Geography



SMALLEST CITY DISTRICT

Donji Grad 301.6 ha

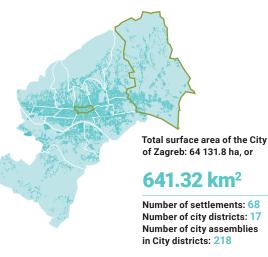
4.7% of the total population of the City of Zagreb lives on an area of 0.5% of the City's total surface area.



LARGEST CITY DISTRICT

Sesvete 16 524.5 ha

8.9% of the total population of the City of Zagreb lives on an area of 25.8% of the City's total surface area.



SOURCE: CO for Cadastre and Geodetic activities; **DATA PROCESSED BY**: COSPDC, Department for Spatial Information and Research

NATURAL ASSETS, 2019



Nature park Medvednica

8 438.12 ha

(total surface area 17 936 ha)

7 special nature reserves of forest vegetation within Medvednica Nature Park

773.12 ha

- Maksimir Park 356.21 ha
- 3 distinctive landscapes 823.56 ha



Sava River 29 km (total length 945 km)

SOURCE: HV. the Ministry of Economy and Sustainable Development

EXISTING LAND USE, 2018



GREEN AREAS, 2018



City of Zagreb



Brezovica

Largest share in green areas on the total surface area of the city district



Trešnjevka -North

Smallest share in green areas on the total surface area of the city district

SOURCE: Urban Atlas, 2018; DATA PROCESSED BY: COSPDC, Department for Spatial Information and Research

AIR TEMPERATURE

 The highest average monthly air temperature in 2019 was in June and it equaled 24.8 °C.

Air temperature in 2019 Historical air temperature data 35.9°C - 5.3°C 1 July 2019 26 January 2019 70 30 25 20 15

Monthly mean air temperature data, 1961 – 1990

1 2 3 4 5 6 7 8 9 10 11 12

Monthly mean air temperature data in 2019

10 5 0



- Number of cold days (min temperature < 0°C), 2019
- Number of hot days (max temperature ≥ 30°C), 2019

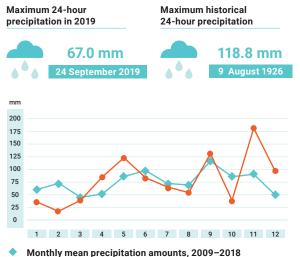
CLIMATE



- Average monthly precipitation, mm, 2019
- Absolute minimum air temperature, 2019
- Absolute maximum air temperature, 2019

SOURCE: DHMZ; DATA PROCESSED BY: COSPDC, Department of Statistical and Analytical Affairs

PRECIPITATION

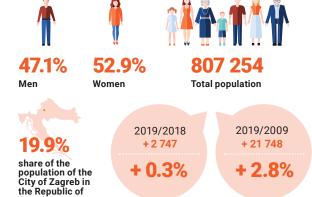


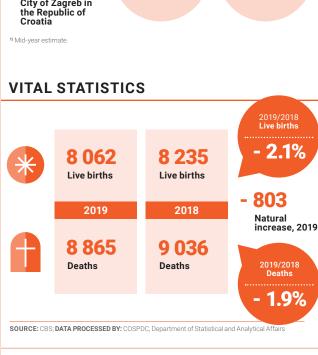
- Precipitation amounts by months in 2019

SOURCE: DHMZ; DATA PROCESSED BY: COSPDC, Department of Statistical and Analytical Affairs

In mid-2019, Zagreb had a population of over 807 thousand, or one fifth of the total population of the Republic of Croatia.

WHO LIVED IN ZAGREB IN 2019?1)





MARRIAGES, 2019



3 808 Marriages 2019/2018

2019



1 430 Divorces 2019/2018 + **4.2**%

WHAT HAPPENED DAILY ON AVERAGE IN THE CITY OF ZAGREB IN 2019?



48.0 Immigrants



37.9 Emigrants



22.1



10.4 Marriages



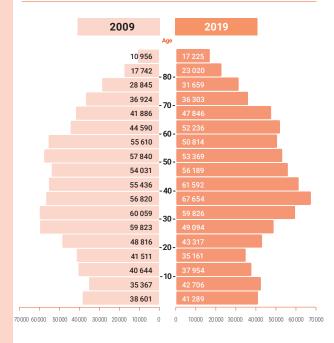
24.3 Deaths



3.9 Divorces

AGE STRUCTURE

Population of the City of Zagreb, by age, 2009 and 2019



40.5 Average age of men, 2019

Life expectancy of men, 2019

Average age of women,

2019

82.3

Life expectancy of women, 2019



15.1%

<15 years (of total population)



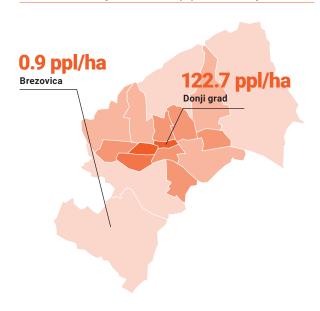
19.3%

65+ years (of total population)

SOURCE: CBS, DATA PROCESSED BY: COSPDC, Department of Statistical and Analytical Affairs

POPULATION DENSITY, 2011 CENSUS

Districts with the highest and lowest population density



City of Zagreb 12.3 ppl/ha

Total population per km² in 2011

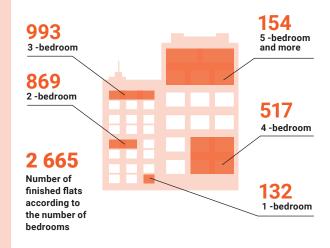
- up to 1000
- 1000-3000
- 3000-6000
- 6000-9000
- over 9000

Average floor surface of occupied permanent dwellings per person (2011)

2.63 Average number of persons per dwelling (2011)



APARTMENTS ACCORDING TO THE NUMBER OF BEDROOMS, 2019



SOURCE: CBS; DATA PROCESSED BY: COSPDC, Department of Statistical and Analytical Affairs

MIGRATIONS, 2019



SOURCE: CBS, DATA PROCESSED BY: COSPDC, Department of Statistical and Analytical Affairs

POPULATION IN EUROPEAN CITIES

	2019	2019/2009
Vienna	1 897 491	+ 12.9%
Budapest	1 752 286	+ 2.3%
Prague	1 324 277	+ 6.0%
Zagreb	807 254	+ 2.8%
Bratislava	432 864	+ 0.4%
Ljubljana	292 988	+ 6.1%
Sarajevo	274 879	- 9.9%

 $\textbf{SOURCE:} \ \ \text{City of Vienna, Eurostat, Statistical Office of the Republic of Slovenia, CBS, Institute for statistics of FBiH}$



31.1

Average age of mother at first live birth in 2019



32.0

Average age of bride in 2019



34 5

Average age of groom in 2019

SOURCE: CBS; DATA PROCESSED BY: COSPDC, Department of Statistical and Analytical Affairs

MOST FREQUENT NAMES FOR NEWBORNS, 2019

178 Mia

- 2. Lucija (139)
- 3. Ema (136)
- 4. Nika (129)
- 5. Ana, Eva (115)

307 Luka



- 2. David (195)
- 3. Jakov (179)
- 4. Petar (170)
- 5. Ivan (151)

SOURCE: Ministry of Public Administration

CULTURE AND ENTERTAINMENT

SNOW QUEEN SKI RACE

- FIS World Cup race for 15 years in a row
- More than 15 thousand live spectators on Sljeme,
 2 races held on 2 different days
- More than 300 million TV viewers every season

ATTENDANCE



1 249 830

Theatres, 2019





1 214 885

Museums, 2018



11 640 591

Libraries, 2019

CINEMAS, 2019



00000 00000 000000 0000000



7

Cinemas

Screens

9 185

Attendance

SOURCE: CBS; DATA PROCESSED BY: COSPDC, Department of Statistical and Analytical Affairs

Seats

CHILDREN'S PLAYGROUNDS AND PARKS, 2019



/68

Parks

Playgrounds

SOURCE: ZH, subsidiary Zrinjevac

SPORTS, 2019

 164 is the total number of sports venues owned by the City of Zagreb



Sports fields



50 Sports centers

SOURCE: CO for Sport and Youth

Z00, 2019



Individual animals



AS

Species



Visitors

2019/2014 +**55.0**%

SOURCE: Zagreb Zoo; DATA PROCESSED BY: COSPDC, Department of Statistical and Analytical Affairs

BOTANICAL GARDEN OF THE FACULTY OF SCIENCE



Surface area



Diant toy

SOURCE: Botanical garden Faculty of Science

CITY GARDENS, 2019





Number of users of garden allotments

SOURCE: CO for Agriculture and Forestry





1:10

Ratio of the number of educators/teachers and children in kindergartens

(beginning of 2019/2020)

1:11

The ratio of the number of teachers and students in primary schools (beginning of 2019/2020) 1:/

The ratio of the number of teachers and students in secondary schools (beginning of 2019/2020)

KINDERGARTENS, 2019/2020



39 690 Total number of children

compared to 2013/2014

 Out of the total number of children enrolled in kindergartens in 2019/2020, 62% of children up to 5 years of age attended kindergarten

EDUCATIONAL INSTITUTIONS, 2019/2020



304

Kindergartens



146

Basic schools



107 Upper

Upper secondary schools

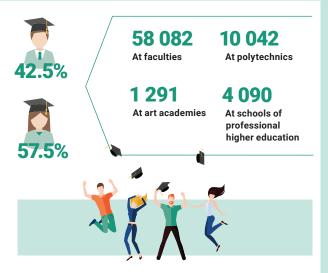


Higher education institutions

PUPILS/STUDENTS — ENROLLED IN '19/'20

Basic schools	61 231
Grammar schools	14 194
Technical and related schools	14 720
Industrial and crafts schools	4 083
Secondary art schools	1 529
Upper secondary schools for students with developmental difficulties	424
Higher education institutions	73 505

STUDENTS — enrolled in 2019/2020



Students enrolled

5 higher education institutions with the highest number of enrolled students (2019/2020)

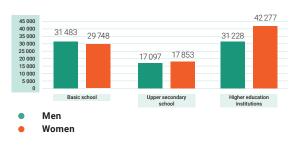
- 1. Faculty of Economics 6 374
- 2. Faculty of Humanities and Social Sciences 6 105
- 3. Faculty of Law 4 966
- 4. TVZ 4 184
- University of Applied Health Sciences in Zagreb 4 070

Graduates

5 higher education institutions with the highest number of graduates (2019)

- Faculty of Humanities and Social Sciences 1 277
- 2. FER 1 011
- 3. PMF 944
- 4. University of Applied Health Sciences in Zagreb 919
- 5. Faculty of Economics 853

ENROLLED IN THE 2019/2020 SCHOOL/ACADEMIC YEAR



SOURCE: CBS; DATA PROCESSED BY: COSPDC, Department of Statistical and Analytical Affairs

20

ECONOMY

NOMINAL GROSS DOMESTIC PRODUCT, 2017

125 020 mln kuna **Zagreb** 155 541 kuna GDP per capita



Croatia 88 726 kuna GDP per capita

GROSS VALUE ADDED, 2017

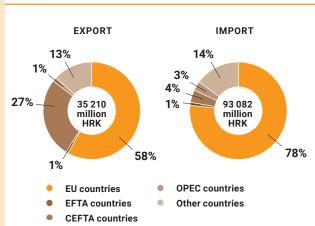


103 263 302 659 mln kuna mln kuna City of Zagreb

Republic of Croatia

SOURCE: CRS

FOREIGN TRADE IN GOODS, 2019



SOURCE: CBS; DATA PROCESSED BY: COSPDC, Department of Statistical and Analytical Affairs

EXPORT, 2019

35 210 mln kuna

TOP 3 COUNTRIES	
Bosnia and Herzegovina	17.1 %
Slovenia	11.7%
Italy	10.5%

IMPORT, 2019

93 082 mln kuna

TOP 3 COUNTRIES		
Germany	14.4%	
Slovenia	12.2%	
Italy	10.8%	

SOURCE: CBS, DATA PROCESSED BY: COSPDC, Department of Statistical and Analytical Affairs

TOURISM, 2019

BEST CHRISTMAS MARKET

Advent

in Zagreb lasted for 39 days with 16 locations.





3 years

is the winner of the Best Christmas Market.





SOURCE: ZTB

2.6 mln

Tourist nights





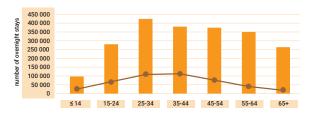
82.9% Foreign tourist nights



17.1%

Domestic tourist nights

TOURIST OVERNIGHT STAYS ACCORDING TO AGE GROUPS



- Foreign tourists, 2019
- Domestic tourists, 2019

SOURCE: CBS; DATA PROCESSED BY: COSPDC, Department of Statistical and Analytical Affairs

TOP 3 COUNTRIES WITH MOST OVERNIGHT STAYS, 2019





178 619

2019/2018

GERMANY



2019/2018

ITALY



131 506

2019/2018

TOURIST NIGHTS BY ACCOMMODATION ESTABLISHMENTS, 2019

61.8%

Hotels and similar Hostels accommodation

Rooms to let, apartments, studio-type suites, summer houses

SOURCE: CBS; DATA PROCESSED BY: COSPDC, Department of Statistical and Analytical Affairs

ACCOMMODATION CAPACITIES, 2019

60 Hotels



Hostels



SOURCE: CBS

EMPLOYMENT AND UNEMPLOYMENT, STATUS AS OF 31 MARCH 2019

PERSONS IN EMPLOYMENT



Women

215 668

221 956

UNEMPLOYED PERSONS



50.7%

Women

8 641

Men 8 409

SOURCE: CBS, Croatian Pension Insurance Institute, HZZ; DATA PROCESSED BY: COSPDC, Department of Statistical and Analytical Affairs

EMPLOYMENT AND UNEMPLOYMENT, STATUS AS OF 31 MARCH 2019

Hand total

17 050
Unemployed persons

3.7%
Unemployment rate in 2019

EMPLOYED PERSONS BY NATIONAL CLASSIFICATION OF ACTIVITIES (NACE), STATUS AS ON 31 MARCH 2019



78 359

Wholesale and retail trade; repair of motor vehicles and motorcycles



45 015 Manufacturing



38 846

Professional, scientific, and technical activities



35 434

Public administration and defence; compulsory social security

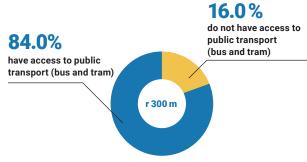


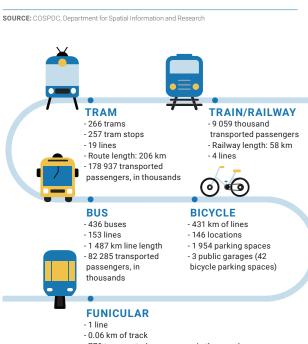
32 775

Human health and social work activities

 In 2019, there were 340,610 registered passenger cars, an increase of 18% compared to 2015.

CITY TRANSPORT, 2019





- 770 transported passengers, in thousands





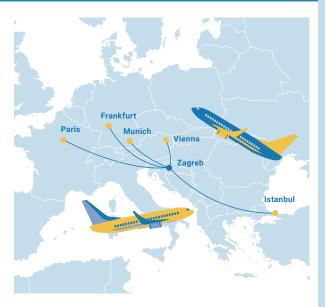


3 597 Number of taxis (status as of 13 October 2020) **340 610**Number of registered passenger cars
(31 December 2019)

Electrical vehicle charging stations in public garages

SOURCE: Center for Vehicles of Croatia, CO for Physical Planning, Construction of the City, Utility Services and Transport, ZH, subsidiary Zagrebparking

TOP 5 ARRIVAL/DEPARTURE CITIES, ZAGREB AIRPORT, 2019



164 272	-1.8%	166 240	-3.3%
122 059	17.5%	116 968	15.0%
83 469	2.0%	89 363	3.8%
85 438	7.2%	85 564	7.2%
81 613	2.1%	76 199	-2.0%
	122 059 83 469 85 438	122 059 17.5% 83 469 2.0% 85 438 7.2%	122 059 17.5% 116 968 83 469 2.0% 89 363 85 438 7.2% 85 564

SOURCE: MZLZ; DATA PROCESSED BY: COSPDC, Department of Statistical and Analytical Affairs

POLITICS AND PUBLIC ADMINISTRATION



CITY OF ZAGREB

Mayor

Milan Bandić, MA (Political Science) **Deputy Mayors**

Jelena Pavičić Vukičević, PhD Olivera Majić, Assist. Prof.

SOURCE: City Assembly of the City of Zagreb

Structure of human resources City of Zagreb (status as of 31 December 2019)

TOTAL	Women	Men	
3 165	2 030	1135	

SOURCE: Professional service of the Mayor

CITY ASSEMBLY OF THE CITY OF ZAGREB



President1)

Mislav Herman, MD Vice-presidents2)

Ana Stavljenić-Rukavina, PhD Matej Mišić, LLM Jozo Milićević, MSc Krešimir Kartelo

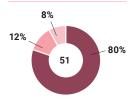
GENDER DISTRIBUTION²⁾

67%

City Assembly members, female (17)

City Assembly members, male (34)

CITY ASSEMBLY MEMBERS BY LEVEL OF EDUCATION²⁾



- Higher education
- education
- Secondary education
- Professional higher
- 1) Balance on 8 December 2020
- 2) Data with the status as of 14 September 2020

SOURCE: City Assembly of the City of Zagreb

CITY ASSEMBLY MEMBERS BY AGE GROUPS²⁾



- Up to 29 years
- 50-59 years
- 30-39 years 40-49 vears
- Over 60 years

BUDGET EXPENDITURES, 2019



City of Zagreb budget expenditures amounted to





21.4% Education



15.8% Health care



15.1% Services relative to improvements in housing and community



13.5% Economic affairs



11.3% Recreation, and religion culture



9.5% Social protection



8.8% General public services



3.8% Environmental protection



0.9%

Public order and security

HISTORY OF ZAGREB

1094

Hungarian King Ladislav establishes the Zagreb Diocese.



1242

Croatian-Hungarian King Bela IV grants the Golden Bull by which Zagreb becomes a Free Royal City.

1355

Mention of the first pharmacy in Zagreb.





1834

Opening of the first permanent theatre in Zagreb.

1827

Oppening of Jägerhorn, the first hotel in Zagreb.



Zagreb, by joining all its settlements, becomes a single administrative unit.

1857

First Population Census (16 657

As lamps put in place (a tradition maintained to the present day).





inhabitants).

1901

First car on the City streets.

1881

First telephone call in Zagreb.



1909

First major trade exhibition takes place -**Economic Convention.**

1910

First electric tram put into service.

1925

Founding of the Zagreb Z00.





35th Eurovision competition takes place.

1987

University Games take place in Zagreb and SRC Jarun is built.





Zagreb becomes the capital city of the independent Republic of Croatia.

1995

Opening of the new building of the NSK.







1557 First mention of Foundation of the Jesuit gymnasium with six

Zagreb as the capital of Croatia in written documents.

grade levels (the beginning of higher education).



1669
Croatian-Hungarian King
Leopold I grants the right
to the Royal Academy to
be transformed into a
university.



1876 Opening of the Mirogoj Cemetery.



1880 Severe earthquake strikes the City in November. 1877 First electric lighting.



First radio station broadcasting, also the first in this part of Europe.

1926

City bathing resort built on the Sava riverbank. Establishment of a city statistical office.

1956
Opening of the International Zagreb Fair across from the Sava River.

Tram lines cross the Sava River. 1966 First flower show.

Raging flood strikes Zagreb.

1964



2007

Opening of the Homeland Bridge. 2009 Opening of Arena Zagreb. 2014

New building of Zagreb Academy of Music opened. 2017

Opening of the new International Zagreb Airport Franio Tuđman. 2020

5.5 magnitude earthquake, 22 March 2020



SELECTED PUBLICATIONS OF THE COSPDC — DEPARTMENT OF STATISTICAL AND ANALYTICAL AFFAIRS



Employment and unemployment, Tourism, Construction, Service activities, Transport, Vital statistics, Retail trade and National accounts. Effects of COVID-19 on socio-economic indicators in the City of Zagreb in the field of Construction works and orders, Retail trade, Building permits issued, Service activities, Tourism, Transport, Employees and Salaries.

First releases in the fields of Earnings,



Statistical Yearbook of the City of Zagreb – basic annual statistical publication that presents data in the fields of social and economic activities as well as geographical, meteorological and general data on the City of Zagreb.



Statistical Atlas of City Districts of the City of Zagreb - provides up-to-date data on city districts in the form of interactive indicators, charts and maps. Available on the website of the City of Zagreb.



